

Black BookTM 2017 Survey

Top Ambulatory Electronic Health Records Systems

MOBILE EHR SOLUTIONS

ALL MEDICAL & SURGICAL SPECIALTIES

Comparative Performance Result Set of Top EHR & Medical Practice Software/Support Vendors

IPAD

IPHONE

APPLE WATCH

SMART PHONES

TABLETS

MOBILE SUPPORT DEVICES

Survey Period: Q3 2016 – Q2 2017



Black Book Market Research LLC annually evaluates leading healthcare/medical software and service providers across 18 operational excellence key performance indicators completely from the perspective of the client experience. Independent and unbiased from vendors' influence, Over 580,000 healthcare IT users are invited to contribute. Suppliers also encourage their clients to participate to produce current and objective customer service data for buyers, analysts, investors, consultants, competitive suppliers and the media. For more information or to order customized research results, please contact the Client Resource Center at +1 800.863.7590 or Info@Brown-Wilson.com

© 2017 Black BookTM, a division of Brown-Wilson Group, Inc. All Rights Reserved.

Reproduction of this publication in any form without prior written permission is forbidden. The information contained herein has been obtained from sources believed to be reliable. Brown-Wilson Group disclaims all warranties as to the accuracy, completeness or adequacy of such information. Brown-Wilson Group shall have no liability for errors, omissions or inadequacies in the information contained herein or for interpretations thereof. The reader assumes sole responsibility for the selection of these materials to achieve its intended results. The opinions expressed herein are subject to change without notice. Brown-Wilson Group's unrivaled objectivity and credibility is perhaps your greatest assurance. At a time when alliances between major consultancies and suppliers have clouded the landscape, Brown-Wilson Group remains resolutely independent. We have no incentive to recommend specific EHR software vendors. Our only allegiance is to help you achieve the results you want with the best possible solution.

For more information, visit www.BlackBookMarketResearch.com



Table of Contents

MOBILE EHR

BLACK BOOK METHODOLOGY	5
	_
How the data sets are collected	5
Understanding the statistical confidence of Black Book data	5
Who participates in the Black Book ranking process	6
AMBULTORY PRACTICE PHYSICIANS TOP 20 ELECTRONIC MEDICAL RECORD/HEALTH RECORD VENDORS	7
Top #1 EHR Vendor Overall, Top #1 EHR Vendor by Functional Subsets	8
Top 20 Electronic Health and Medical Record Vendors, Ranked List 1 through 20	
SCORING KEY	9
SCORING KEY OVERALL KPI LEADERS	9
	,
OVERALL KPI LEADERS	13
OVERALL KPI LEADERS Summary of criteria outcomes	13
OVERALL KPI LEADERS Summary of criteria outcomes Top score per individual criteria	13 13 14
OVERALL KPI LEADERS Summary of criteria outcomes Top score per individual criteria INDIVIDUAL KEY PERFORMANCE	13 13 14 15

TABLE OF FIGURES

Figure 1A/B	:	Comprehensive Ambulatory EHR vendors defined	9
Figure 2	:	Key to raw scores	9
Figure 3	:	Color-coded stop light dashboard scoring key	10
Figure 4	:	Raw score compilation and scale of reference	11
Figure 5	:	Scoring key	12



2017 EHR SURVEY RESPONSE RATES BY PRACTICE/ORGANIZATION TYPE, VALIDATED SYSTEM USERS

2017 SURVEY RESPONDENT IDENTIFICATION	NUMBER OF RESPONSES VALIDATED	PERCENT OF TOTAL RESPONSES
Physician/Clinician Name	6,129	36.5%
Clinic/Practice Name	4,115	24.5%
Public Clinic	350	2.1%
Health System Clinic	1,222	7.3%
Academic Hospital and Medical Centers over 250 Beds	1,435	8.6%
Community Hospitals	1,562	9.3%
Small Hospitals under 100 Beds	1,460	8.7%
Ambulatory Surgery Centers	505	3.0%
TOTAL	16,778	100%
Source: Black Book TM		

Survey overview

From Q2 2016 through Q1 2017, the Black Book Rankings' electronic medical record, electronic health record, e-Prescribing, Practice Management and e-Health client/user survey investigated over 310 EMR vendors utilized 16,778 validated EMR users nationwide for rankings.

2,885 mobile EHR users: physicians, clinicians, and specialists, as well as administrative, IT and finance leaders from 2,206 practices, groups, clinics and facilities participated in the 2017 mobile EHR survey.



BLACK BOOK METHODOLOGY

How the data sets are collected

Black Book collects ballot results on 18 performance areas of operational excellence to rank vendors by electronic medical and health record product lines. The gathered data are subjected immediately to an internal and external audit to verify completeness and accuracy and to make sure the respondent is valid while ensuring that the anonymity of the client company is maintained. During the audit, each data set is reviewed by a Brown-Wilson executive and at least two other people. In this way, Black Book's clients are able to clearly see how a vendor is truly performing. The 18 criteria on operational excellence are subdivided by the client's industry, market size, geography and function outsourced and reported accordingly.

Situational and market studies are conducted on areas of high interest such as e-Prescribing, Health Information Exchange, Accountable Care organization, hospital software, services providers, educational providers in e-health, bench markers and advisors. These specific survey areas range from four to 20 questions or criteria each.

↓ Understanding the statistical confidence of Black Book data

Statistical confidence for each performance rating is based upon the number of organizations scoring the electronic medical and health records service. Black Book identifies data confidence by one of several means:

- Top-10-ranked vendors must have a minimum of ten unique clients represented. Broad categories require a minimum of 20 unique client ballots. Data that are asterisked (*) represent a sample size below required limits and are intended to be used for tracking purposes only, not ranking purposes. Performance data for an asterisked vendor's services can vary widely until a larger sample size is achieved. The margin of error can be very large and the reader is responsible for considering the possible current and future variation (margin of error) in the Black Book performance score reported.
- Vendors with over 20 unique client votes are eligible for top 10 rankings and are assured to have highest confidence and lowest variation. Confidence increases as more organizations report on their outsourcing vendor. Data reported in this form are shown with a 95% confidence level (within a margin of 0.25, 0.20 or 0.15, respectively).
- Raw numbers include the quantity of completed surveys and the number of unique organizations contributing the data for the survey pool of interest.



↓ Who participates in the Black Book Ranking process

Over 580,000 EHR users ranking from hospital and medical practice executives, clinicians, IT specialists and front-line implementation veterans are invited to participate in the 2017 annual Black Book EMR EHR e-Health initiative satisfaction survey. Non-invitation receiving participants must complete a verifiable profile, utilize valid corporate email address and are then included as well.

The Black Book survey web instrument is open to respondents and new participants each year at http://blackbookrankings.com and mobile applications from iTunes and GooglePlay. Only one ballot per corporate email address is permitted and changes of ballots during the open polling period require a formal email request process to ensure integrity.

16,788 qualified users of systems with validated corporate/valid email addresses ranked 310 EMR-EHR suppliers (229 receiving ten or more qualified ballots) offering individual or bundled arrangements as part of the Black Book annual survey, conducted via web survey instruments. Additionally nearly 4,000 about-to-be users and those in the replacement phases to a non-original system EHR answered questions about budgeting, vendor familiarity and vendor selection processes but current non-user ballots are not counted in the vendor ranking process of client satisfaction.



2017 RESULTS ELECTRONIC HEALTH RECORDS & PRACTICE TECHNOLOGY

AMBULATORY PRACTICE PHYSICIANS, GROUPS & FACILITIES

MOBILE EHR

IPAD

IPHONE

APPLE WATCH

SMART PHONES

TABLETS

MOBILE SUPPORT DEVICES



2017 TOP OVERALL AMBULATORY EHR EMR VENDOR HONORS

Mobile Electronic Health Records, Top Vendor

DRCHRONO

FUNCTIONAL SUBSET HONORS: TOP VENDORS FOR MOBILE EHR

TOP VENDOR: PATIENT HEALTH DATA MANAGEMENT & ADMINISTRATIVE PROCESSING

DRCHRONO

TOP VENDOR: INTEROPERABILITY, COMMUNICATIONS AND CONNECTIVITY

DRCHRONO

TOP VENDOR: ORDER ENTRY AND MANAGEMENT

DRCHRONO

TOP VENDOR: RESULTS REVIEW/MANAGEMENT AND DECISION SUPPORT

NEXTGEN HEALTHFUSION



Figure 1A/B: Comprehensive end-to-end EMR vendors are defined as being comprised of four surveyed functions

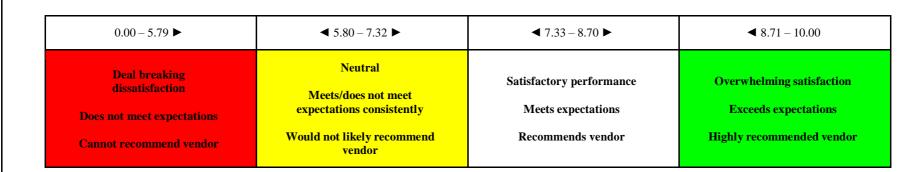
PATIENT HEALTH DATA MANAGEMENT & ADMINISTRATIVE PROCESSING COMMUNICATIONS & INTEROPERABILITY, CONNECTIVITY

ORDER ENTRY & MANAGEMENT

DECISION SUPPORT & RESULTS
REVIEW/MANAGEMENT


Source: Black Book Research





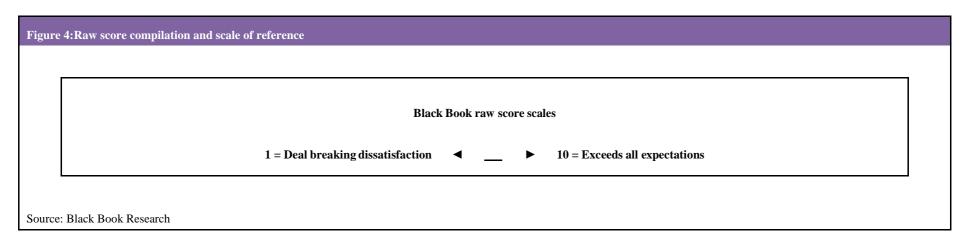
Source: Black Book Research





Top Mobile Electronic Medical Records/Electronic Health Records Vendors





Individual vendors can be examined by specific indicators on each of the main functions of EHR vendors as well as grouped and summarized subsets. Details of each subset are contained so that each vendor may be analyzed by function and end-to-end EHR services collectively.



Figure 5:Scoring key

Overall Rank	Q6 Criteria rank	Company	PATIENT HEALTH DATA MANAGEMENT & ADMINISTRATIVE PROCESSING	COMMUNICATIONS & CONNECTIVITY	ORDER ENTRY & MANAGEMENT	DECISION SUPPORT & RESULTS REVIEW/ MANAGEMENT	Mean
5	1	EHR NAME	8.49	8.63	8.50	8.01	8.66

Source: Black Book Research

- **◆ Overall rank** this rank references the final position of all 18 criteria averaged by the mean score collectively. This vendor ranked fifth of the 20 competitors.
- **← Criteria rank** refers to the number of the question or criteria surveyed. This is the sixth question of the 18 criteria of which this vendor ranked first of the 20 vendors analyzed positioned only on this particular criteria or question. Each vendor required ten unique client ballots validated to be included in the top ten ranks.
- **Company** name of the EHR vendor.
- **Subsections** − each subset comprises one-fourth of the total EHR vendor mean at the end of this row, and includes all buyers and users who indicate that they contract each respective EMR functional subsection with the supplier, specific to their physician enterprise.
- **★ Mean** congruent with the criteria rank, the mean is a calculation of all three subsets of EHR functions surveyed. As a final ranking reference, it includes all market sizes, specialties, delivery sites and geographies.



Overall KPI Leaders: Ambulatory EHR

MOBILE EHR

Summary of criteria outcomes

Table 1: Summary of criteria outcom	nes	
Total number one criteria ranks	Mobile HER Vendor	Overall rank
11	DRCHRONO	1
3	HEALTHFUSION	2
2	CARECLOUD	3
1	ECLINICALWORKS	7
1	CERNER	8
Source: Black Book Research	ı	1



Overall KPI Leaders: Ambulatory EHR

MOBILE EHR

Top score per individual criteria

Table 2:	Top score per individual criteria		
Questions	Criteria	EHR Vendor	Overall
1	Strategic Alignment of Client Goals including MU & MACRA	DRCHRONO	1
2	Innovation & Optimization	DRCHRONO	1
3	Training	DRCHRONO	1
4	Client relationships and cultural fit	DRCHRONO	1
5	Trust, Accountability, Transparency, Ethics	DRCHRONO	1
6	Breadth of offerings, client types, delivery excellence	HEALTHFUSION	2
7	Deployment and outsourcing implementation	DRCHRONO	1
8	Customization	CARECLOUD	3
9	Integration and interfaces	DRCHRONO	1
10	Scalability, client adaptability, flexible pricing	HEALTHFUSION	2
11	Compensation and employee performance	HEALTHFUSION	2
12	Reliability	DRCHRONO	1
13	Brand image and marketing communications	ECLINICALWORKS	7
14	Marginal value adds and modules	DRCHRONO	1
15	Financial & Managerial Viability	CERNER	8
16	Data security and backup services	CARECLOUD	3
17	Support and customer care	DRCHRONO	1
18	Best of breed technology and process improvement	DRCHRONO	1



Individual EHR Vendor Key Performance

Clinician Practices: MOBILE EHR

2017 TOP OVERALL AMBULATORY EHR EMR VENDOR HONORS

PRACTICE SIZE SUBSET RANNKED TOP VENDORS

TOP VENDOR: SINGLE/SOLO PRACTITIONERS, MOBILE EHR

DRCHRONO

TOP VENDOR: TWO TO FIVE PRACTITIONERS, MOBILE EHR

DRCHRONO

TOP VENDOR: SIX TO TEN PRACTIONERS, MOBILE EHR

DRCHRONO

TOP VENDOR: ELEVEN TO TWENTY-FIVE PRACTIONERS, MOBILE EHR

PRACTICE FUSION

TOP VENDOR: TWENTY-SIX+ PRACTIONERS, MOBILE EHR AND/OR IN MULTISPECIALTY GROUP CLINIC/PRACTICE

NEXT GEN HEALTHFUSION MEDITOUCH



Individual EHR Vendor Key Performance

MOBILE EHR SPECIALISTS & CLINICIANS

Table 3	Cable 3: AMBULATORY MEDICAL PRACTICES, Top Ranked Electronic Health Records Vendors – raw/aggregate EHR satisfaction scores 2017																			
Rank	Vendor	Q1	Q2	Q3	Q4	Q5	Q6	Q7	Q8	Q9	Q10	Q11	Q12	Q13	Q14	Q15	Q16	Q17	Q18	Mean
1	DRCHRONO	9.91	9.66	9.57	9.86	9.83	9.32	9.61	9.47	9.47	9.65	9.51	9.81	9.68	9.81	9.30	9.82	9.69	9.89	9.66
2	HEALTHFUSION	9.71	9.22	9.52	9.32	9.25	9.68	9.40	9.37	9.40	9.85	9.59	9.20	7.70	9.46	9.53	9.23	9.51	9.84	9.38
3	CARECLOUD	9.35	8.63	9.41	9.34	9.25	9.49	9.27	9.52	9.14	9.83	9.53	9.11	9.75	9.30	8.17	9.85	8.04	9.20	9.23
4	PRACTICE FUSION	9.19	8.45	9.13	9.37	9.31	8.70	9.10	8.21	9.39	8.27	7.97	9.18	9.35	9.60	8.39	9.08	9.66	8.60	8.94
5	MEDLIUM	8.36	8.76	9.00	9.29	8.50	8.31	9.34	8.52	9.15	9.19	8.17	8.26	5.70	8.06	8.47	9.25	8.52	9.69	8.59
6	NETSMART	8.60	8.98	6.10	7.83	8.44	7.17	7.86	8.62	9.29	8.41	8.70	8.06	9.27	9.54	8.36	9.12	8.43	9.22	8.44
7	ECLINICALWORKS	8.62	7.27	6.29	7.94	8.25	8.94	7.71	7.92	8.63	7.85	7.89	8.83	9.83	8.35	8.18	9.22	8.25	8.89	8.27
8	MOD MEDICINE	8.47	6.85	6.40	7.41	9.27	9.34	9.32	7.02	9.25	8.36	7.71	8.84	7.69	6.58	8.05	9.11	8.20	9.73	8.20
9	ADVANCEDMD	8.46	7.25	5.89	7.48	8.09	9.08	7.40	8.05	9.24	7.17	7.34	8.29	7.25	6.46	8.54	9.09	8.13	6.95	7.79
10	KAREO	7.33	6.40	6.94	5.18	7.64	8.63	8.80	6.89	9.11	9.30	6.06	7.07	7.83	8.29	5.61	5.25	8.77	9.68	7.49
11	CERNER	7.56	6.32	5.58	7.38	8.51	7.15	7.86	8.78	7.28	7.05	5.90	8.19	7.69	7.48	9.58	5.46	7.92	7.50	7.40
12	ATHENAHEALTH	7.27	5.23	5.97	7.11	8.30	7.27	6.79	6.12	8.67	6.19	5.58	6.67	5.55	8.61	8.52	7.15	6.13	8.33	6.97
13	IPATIENTCARE	7.40	5.59	5.25	7.72	5.73	7.80	7.81	8.13	8.05	5.72	7.32	4.28	9.83	8.38	5.01	9.19	6.80	5.19	6.96
14	ALLSCRIPTS	7.08	6.41	4.94	7.89	7.78	7.39	6.21	7.70	7.03	8.12	6.60	5.31	9.70	5.64	8.18	5.38	6.09	9.41	6.96
15	QUEST CARE360	7.72	5.61	5.31	7.32	8.55	6.87	7.79	9.16	6.95	5.45	6.10	5.84	5.37	5.97	5.31	8.02	6.18	5.57	6.62
16	E-MDS	7.16	7.20	5.37	5.92	7.87	7.64	6.15	9.09	7.12	4.99	4.87	6.56	7.83	6.26	7.06	4.93	5.56	5.74	6.52
17	WELLIGENT	7.01	6.36	5.88	7.98	8.54	6.10	5.55	8.09	5.70	6.14	5.11	5.86	5.45	4.87	7.99	5.08	5.72	5.31	6.26
18	SRS SOFT	6.46	6.70	5.96	7.90	5.69	7.74	5.12	5.03	7.84	5.39	4.81	7.30	5.19	8.53	5.96	5.26	4.92	4.78	6.14
19	MEDITAB	6.32	7.19	5.32	8.00	5.35	5.78	4.95	5.88	7.01	5.99	5.55	6.02	7.00	4.78	5.28	5.70	5.00	6.04	5.95

Top Mobile Electronic Medical Records/Electronic Health Records Vendors

Published May 2017

© Black Book Research LLC. This report is a licensed product.

6.47

6.00

8.07

GREENWAY

5.67

4.65



1. Strategic Alignment of Vendor Offerings to Physician Practice Goals & Client's Mission

Table 5: Organizational structure meets the needs of stakeholders or customers and stakeholder satisfaction is the most important priority. EHR client is likely to recommend the vendor to similar sized physician groups, physicians within the same specialty or delivery setting.

Overall Rank	Q1 Criteria rank	EHR Company	PATIENT HEALTH DATA MANAGEMENT & ADMINISTRATIVE PROCESSING	COMMUNICATIONS & CONNECTIVITY	ORDER ENTRY & MANAGEMENT	DECISION SUPPORT & RESULTS REVIEW/ MANAGEMENT	Mean
1	1	DRCHRONO	9.87	9.95	9.90	9.91	9.91
2	2	HEALTHFUSION	9.91	9.69	9.64	9.60	9.71
3	3	CARECLOUD	9.41	9.60	9.48	8.91	9.35
4	4	PRACTICE FUSION	8.90	9.67	9.29	8.89	9.19
7	5	ECLINICALWORKS	8.40	7.99	9.40	8.70	8.62
6	6	NETSMART	8.79	8.29	8.89	8.42	8.60
8	7	MOD MEDICINE	8.57	8.31	9.00	8.00	8.47
9	8	ADVANCEDMD	8.62	8.12	8.12	8.99	8.46
5	9	MEDLIUM	7.50	9.02	7.93	8.97	8.36
15	10	QUEST CARE360	7.39	7.89	8.10	7.48	7.72

Source: Black Book TM 2017



2. Innovation & Optimization

Table 6: Customers are also continuing to push the envelope for further enhancements to which the EHR vendor is responsive. EHR clients also believe that their vendors' technology is helping them manage practices more effectively, generate accurate records and reimbursement billings and cut their overhead in ways that were difficult or impossible to accomplish before electronic medical records were implemented. Vendor is responsive to make client recommendations with cutting edge improvements.

Overall Rank	Q2 Criteria rank	EHR Company	PATIENT HEALTH DATA MANAGEMENT & ADMINISTRATIVE PROCESSING	COMMUNICATIONS & CONNECTIVITY	ORDER ENTRY & MANAGEMENT	DECISION SUPPORT & RESULTS REVIEW/ MANAGEMENT	Mean
1	1	DRCHRONO	9.28	9.66	9.88	9.82	9.66
2	2	HEALTHFUSION	9.76	8.90	9.17	9.03	9.22
6	3	NETSMART	8.99	8.80	9.10	9.02	8.98
5	4	MEDLIUM	8.41	9.41	8.99	8.21	8.76
3	5	CARECLOUD	8.88	8.85	8.11	8.68	8.63
4	6	PRACTICE FUSION	8.10	8.41	8.35	8.95	8.45
9	7	ADVANCEDMD	6.31	7.91	7.22	7.54	7.25
16	8	E-MDS	7.40	7.02	7.71	6.65	7.20
19	9	MEDITAB	8.43	5.37	8.41	6.56	7.19
8	10	MOD MEDICINE	6.93	8.03	6.31	6.12	6.85



3. Training

Table 7: Electronic medical and health record vendor leadership provides significant and meaningful training opportunities for internal employees and client staff. Leadership strives to develop technology staff, EMR/EHR client service and customer servicing consultant employees in particular. Training modules are effective and practical so that minimal post-implementation training is required on or off site. Regular updates are timely and require minimal additional training to implement.

Overall Rank	Q3 Criteria rank	EHR Company	PATIENT HEALTH DATA MANAGEMENT & ADMINISTRATIVE PROCESSING	COMMUNICATIONS & CONNECTIVITY	ORDER ENTRY & MANAGEMENT	DECISION SUPPORT & RESULTS REVIEW/ MANAGEMENT	Mean
1	1	DRCHRONO	9.48	9.66	9.54	9.60	9.57
2	2	HEALTHFUSION	9.76	9.49	9.48	9.36	9.52
3	3	CARECLOUD	9.26	9.79	9.08	9.50	9.41
4	4	PRACTICE FUSION	9.00	9.26	9.28	8.96	9.13
5	5	MEDLIUM	9.21	8.50	9.60	8.69	9.00
10	6	KAREO	8.10	7.19	5.96	6.52	6.94
9	7	MOD MEDICINE	5.94	6.30	5.61	7.73	6.40
8	8	ECLINICALWORKS	5.99	6.88	7.08	5.20	6.29
6	9	NETSMART	8.91	3.38	5.81	6.30	6.10
20	10	GREENWAY	6.98	4.40	6.11	6.52	6.00



4. Client relationships and cultural fit

Table 8: EHR vendor leadership honors customer relationships highly. The relationship with the EHR elevates the customer reputation. Improving physician practice and healthcare delivery efficiency and effectiveness is a priority of the supplier. Governance of engagement is neither complex for buyer nor does it require vendor management attention regularly. There is no regular transparency or quality issue. There are no culture clashes or misfits that threaten relationship's success or client's satisfaction.

Overall Rank	Q4 Criteria rank	EHR Company	PATIENT HEALTH DATA MANAGEMENT & ADMINISTRATIVE PROCESSING	COMMUNICATIONS & CONNECTIVITY	ORDER ENTRY & MANAGEMENT	DECISION SUPPORT & RESULTS REVIEW/ MANAGEMENT	Mean
1	1	DRCHRONO	9.87	9.89	9.84	9.82	9.86
4	2	PRACTICE FUSION	9.43	9.02	9.43	9.61	9.37
3	3	CARECLOUD	9.31	9.72	9.14	9.20	9.34
2	4	HEALTHFUSION	9.54	9.44	9.32	8.97	9.32
5	5	MEDLIUM	9.44	9.14	9.47	9.10	9.29
20	6	GREENWAY	8.32	8.01	8.74	7.21	8.07
19	7	MEDITAB	7.53	7.91	8.43	8.11	8.00
17	8	WELLIGENT	8.91	7.71	7.83	7.45	7.98
7	9	ECLINICALWORKS	8.03	8.91	8.35	6.45	7.94
18	10	SRS SOFT	8.31	7.33	8.04	7.91	7.90



5. Trust, Accountability, Ethics and Transparency

Table 9: Trust in enterprise reputation is important to EHR clients as well as prospects. Client possesses an understanding that its EHR organization has the people, processes, and resources to effectively deliver the desired business and clinical results, based on its industry reputation and past performance. There are no disconnects between promises and delivery.

Overall Rank	Q5 Criteria rank	EHR Company	PATIENT HEALTH DATA MANAGEMENT & ADMINISTRATIVE PROCESSING	COMMUNICATIONS & CONNECTIVITY	ORDER ENTRY & MANAGEMENT	DECISION SUPPORT & RESULTS REVIEW/ MANAGEMENT	Mean
1	1	DRCHRONO	9.86	9.82	9.75	9.90	9.83
4	2	PRACTICE FUSION	9.37	9.24	9.17	9.46	9.31
8	3	MOD MEDICINE	9.45	9.20	9.15	9.28	9.27
2	4	HEALTHFUSION	9.13	9.49	9.13	9.25	9.25
3	5	CARECLOUD	9.87	8.60	9.13	9.40	9.25
15	6	QUEST CARE360	8.20	8.27	8.60	9.11	8.55
17	7	WELLIGENT	8.68	8.10	9.08	8.28	8.54
11	8	CERNER	7.95	8.09	8.49	9.49	8.51
5	9	MEDLIUM	8.68	8.35	8.78	8.20	8.50
6	10	NETSMART	8.20	7.74	8.81	8.99	8.44

Source: Black Book TM 2017



6. Breadth of offerings, varied client settings, delivery excellence across all user types

Table 10: EMR/EHR vendor offers industry recognized horizontal functionality and vertical industry applications, and manage bundled EMR services such as ePrescribing and developing new e-Health initiatives. Vendor routinely drives operational performance improvements and results in the areas they affect. Comprehensive offerings are constructed to meet the unique needs of the client's EHR initiatives. Breadth of vendor modules offers comprehensive system services and broad modules.

Overall Rank	Q6 Criteria rank	EHR Company	PATIENT HEALTH DATA MANAGEMENT & ADMINISTRATIVE PROCESSING	COMMUNICATIONS & CONNECTIVITY	ORDER ENTRY & MANAGEMENT	DECISION SUPPORT & RESULTS REVIEW/ MANAGEMENT	Mean
2	1	HEALTHFUSION	9.80	9.72	9.77	9.41	9.68
3	2	CARECLOUD	9.62	9.27	9.50	9.55	9.49
8	3	MOD MEDICINE	9.52	8.89	9.41	9.52	9.34
1	4	DRCHRONO	9.48	9.42	9.28	9.10	9.32
9	5	ADVANCEDMD	8.09	8.40	7.64	9.01	8.29
7	6	ECLINICALWORKS	9.53	8.91	9.01	8.32	8.94
10	7	KAREO	8.95	8.64	9.53	7.40	8.63
4	8	PRACTICE FUSION	9.62	9.01	7.51	8.64	8.70
5	9	MEDLIUM	9.11	9.12	8.70	6.29	8.31
18	10	SRS SOFT	5.31	8.87	8.89	7.87	7.74



7. Deployment and EHR implementation

Table 11: EHR client deploys at a pace acceptable to the client. EHR solutions eliminate excessive supervision over vendor implementations. Vendor overcomes client implementation obstacles and challenges effectively. Technical, organizational and cultural implementation obstacles are handled professionally and punctually. EHR implementation time meets standard expectations. Implementations are efficient and sensitive to users' specific situations which may cause delays.

Overall Rank	Q7 Criteria rank	EHR Company	PATIENT HEALTH DATA MANAGEMENT & ADMINISTRATIVE PROCESSING	COMMUNICATIONS & CONNECTIVITY	ORDER ENTRY & MANAGEMENT	DECISION SUPPORT & RESULTS REVIEW/ MANAGEMENT	Mean
1	1	DRCHRONO	9.47	9.91	9.81	9.23	9.61
2	2	HEALTHFUSION	9.73	9.16	9.25	9.46	9.40
5	3	MEDLIUM	9.01	9.65	9.57	9.13	9.34
8	4	MOD MEDICINE	9.35	9.65	9.14	9.15	9.32
3	5	CARECLOUD	9.15	9.44	8.94	9.56	9.27
4	6	PRACTICE FUSION	8.13	9.56	9.13	9.56	9.10
10	7	KAREO	8.93	7.91	8.91	9.43	8.80
11	8	CERNER	7.23	9.14	8.16	6.91	7.86
12	9	ECLINICALWORKS	8.23	8.15	7.30	7.56	7.81
14	10	QUEST CARE360	7.80	8.02	7.22	8.13	7.79



8. Customization

Table 12: EHR products and process services are customized to meet the unique needs of specific practice client purpose, processes and physician models. Little resistance is encountered when changing performance measurements as clients' needs vary. Extraordinary efforts are made to adapt and convert client special needs into workable solutions with efficient cost and time considerations. EMR software allows for modifications that are not costly or complex.

Overall Rank	Q8 Criteria rank	EHR Company	PATIENT HEALTH DATA MANAGEMENT & ADMINISTRATIVE PROCESSING	COMMUNICATIONS & CONNECTIVITY	ORDER ENTRY & MANAGEMENT	DECISION SUPPORT & RESULTS REVIEW/ MANAGEMENT	Mean
3	1	CARECLOUD	9.76	9.77	9.03	9.53	9.52
1	2	DRCHRONO	9.80	9.42	9.35	9.30	9.47
2	3	HEALTHFUSION	9.43	9.76	8.97	9.33	9.37
15	4	QUEST CARE360	9.08	9.12	9.32	9.12	9.16
16	5	E-MDS	9.38	8.88	9.15	8.96	9.09
11	6	CERNER	8.71	9.42	8.53	8.47	8.78
6	7	NETSMART	8.90	9.54	8.91	7.13	8.62
5	8	MEDLIUM	9.03	8.11	8.07	8.88	8.52
4	9	PRACTICE FUSION	9.76	9.11	7.67	6.30	8.21
14	10	ALLSCRIPTS	8.17	7.97	7.16	7.51	7.70



9. Integration and interfaces

Table 13: EHR vendor supports interfaces so information can be shared between necessary applications. Solutions are easily integrated to existing backend systems as needed and HIE feasible. Seamless interfaces to legacy applications are performed as required for optimal functioning. Human integration and interface activities are administered precisely. Systems communicate effectively among provider groups and ancillaries. True interoperability with other healthcare organizations is factored into implementation.

Overall Rank	Q9 Criteria rank	EHR Company	PATIENT HEALTH DATA MANAGEMENT & ADMINISTRATIVE PROCESSING	COMMUNICATIONS & CONNECTIVITY	ORDER ENTRY & MANAGEMENT	DECISION SUPPORT & RESULTS REVIEW/ MANAGEMENT	Mean
1	1	DRCHRONO	9.70	9.61	9.18	9.38	9.47
2	2	HEALTHFUSION	9.05	9.10	9.72	9.74	9.40
4	3	PRACTICE FUSION	9.62	9.33	8.98	9.63	9.39
6	4	NETSMART	9.44	9.50	8.79	9.44	9.29
8	5	MOD MEDICINE	9.50	9.07	9.10	9.34	9.25
9	6	IIII	8.83	9.09	9.71	9.33	9.24
5	7	MEDLIUM	9.19	9.14	8.82	9.44	9.15
3	8	CARECLOUD	8.97	9.08	8.90	9.61	9.14
10	9	KAREO	9.01	9.16	9.17	9.08	9.11
7	10	ECLINICALWORKS	7.88	8.92	8.68	9.02	8.63



10. Scalability, client adaptability, flexible pricing

Table 14: EHR services and solutions vendor provides flexible pricing allowing the client to choose and pay for the precise functionality and services needed. Vendor Invests in significant infrastructure and has the ability to provide services to enterprise organizations. IT products and services meet the changing and varied needs of the EHR customer. Pricing is not rigid or shifting and meets needs of client.

Overall Rank	Q10 Criteria rank	EHR Company	PATIENT HEALTH DATA MANAGEMENT & ADMINISTRATIVE PROCESSING	COMMUNICATIONS & CONNECTIVITY	ORDER ENTRY & MANAGEMENT	DECISION SUPPORT & RESULTS REVIEW/ MANAGEMENT	Mean
2	1	HEALTHFUSION	9.79	9.89	9.87	9.85	9.85
3	2	CARECLOUD	9.87	9.82	9.73	9.89	9.83
1	3	DRCHRONO	9.54	9.71	9.58	9.77	9.65
10	4	KAREO	9.40	8.99	9.62	9.17	9.30
5	5	MEDLIUM	9.52	9.25	9.12	8.85	9.19
6	6	NETSMART	8.91	8.41	7.33	8.97	8.41
8	7	MOD MEDICINE	8.99	9.62	6.62	8.21	8.36
4	8	PRACTICE FUSION	8.21	8.07	7.99	8.82	8.27
14	9	ALLSCRIPTS	7.75	8.99	7.54	8.21	8.12
7	10	ECLINICALWORKS	6.82	9.63	8.54	6.42	7.85



11. Vendor staff expertise, compensation and employee performance

Table 15: EHR vendor team of employees is considered top in industry for professionalism and skill. Vendor attracts and retains high performing staff. Vendor is focused on building and developing a strong employee team of producers. Employees act like owners/leaders. Company is moving towards leveraged pay at all levels. Vendor is using effective tools to tie performance metrics to compensation policy and compensating top leaders. Human resources-related criteria are scored from the client perspective on this indicator.

Overall Rank	Q11 Criteria rank	EHR Company	PATIENT HEALTH DATA MANAGEMENT & ADMINISTRATIVE PROCESSING	COMMUNICATIONS & CONNECTIVITY	ORDER ENTRY & MANAGEMENT	DECISION SUPPORT & RESULTS REVIEW/ MANAGEMENT	Mean
2	1	HEALTHFUSION	9.74	9.84	9.45	9.34	9.59
3	2	CARECLOUD	9.01	9.74	9.68	9.69	9.53
1	3	DRCHRONO	9.14	9.76	9.81	9.33	9.51
6	4	NETSMART	8.73	8.93	8.72	8.43	8.70
5	5	MEDLIUM	8.28	8.03	8.42	7.93	8.17
4	6	PRACTICE FUSION	7.63	7.15	8.54	8.56	7.97
7	7	ECLINICALWORKS	8.50	7.75	7.89	7.43	7.89
8	8	MOD MEDICINE	8.10	7.39	7.45	7.91	7.71
9	9	ADVANCEDMD	7.33	7.68	7.80	6.54	7.34
13	10	IPATIENTCARE	8.03	6.26	6.84	8.14	7.32



12. Reliability

Table 16: EHR supplier meets agreed terms as evidenced by routine, acceptable service level reporting and industry expectations. Depth and breadth of applications/solutions are acceptable in meeting client needs. Online reliability is maximized and outages/downtimes are minimized. Solid product and service capacities are demonstrated consistently. Service levels are consistently met as agreed. Services and support response is maximized by vendor team.

Overall Rank	Q12 Criteria rank	EHR Company	PATIENT HEALTH DATA MANAGEMENT & ADMINISTRATIVE PROCESSING	COMMUNICATIONS & CONNECTIVITY	ORDER ENTRY & MANAGEMENT	DECISION SUPPORT & RESULTS REVIEW/ MANAGEMENT	Mean
1	1	DRCHRONO	9.86	9.68	9.77	9.93	9.81
2	2	HEALTHFUSION	9.07	9.04	9.58	9.11	9.20
4	3	PRACTICE FUSION	9.43	8.95	9.35	8.97	9.18
3	4	CARECLOUD	9.41	9.08	9.58	8.36	9.11
5	5	MEDLIUM	7.97	9.47	9.08	8.97	8.87
8	6	MOD MEDICINE	9.13	8.76	9.04	8.43	8.84
7	7	ECLINICALWORKS	8.47	8.67	8.94	9.25	8.83
9	8	ADVANCEDMD	8.07	8.96	7.93	8.20	8.29
5	9	MEDLIUM	9.07	8.27	7.93	7.76	8.26
11	10	CERNER	7.76	8.18	8.48	8.35	8.19



13. Brand image and marketing communications

Table 17: EHR vendor's marketing and sales statements/pitches are accurately and appropriately represented by actual EMR product and service deliverables. Image is consistent with top EHR rankings. Sales presentations and proposals are delivered upon and corporate integrity/honesty in marketing and business development are highly valued. Company image and integrity are values upheld top-down consistently.. High level of relevant client communications enhances the EHR vendor – EHR user relationship.

Overall Rank	Q13 Criteria rank	EHR Company	PATIENT HEALTH DATA MANAGEMENT & ADMINISTRATIVE PROCESSING	COMMUNICATIONS & CONNECTIVITY	ORDER ENTRY & MANAGEMENT	DECISION SUPPORT & RESULTS REVIEW/ MANAGEMENT	Mean
7	1	ECLINICALWORKS	9.83	9.85	9.79	9.84	9.83
3	2	CARECLOUD	9.79	9.80	9.68	9.74	9.75
14	3	ALLSCRIPTS	9.63	9.73	9.72	9.70	9.70
1	4	DRCHRONO	9.55	9.86	9.72	9.59	9.68
4	5	PRACTICE FUSION	9.45	8.92	9.65	9.38	9.35
6	6	NETSMART	9.50	9.30	9.33	8.93	9.27
16	7	E-MDS	8.42	8.00	8.05	6.86	7.83
10	8	KAREO	7.95	7.65	7.82	7.90	7.83
2	9	HEALTHFUSION	8.07	8.04	6.57	8.13	7.70
8	10	CERNER	7.73	7.99	8.62	6.43	7.69



14. Marginal value adds

Table 18: Beyond stimulus achievement, EHR vendors' cost savings are realized as generally estimated and not over-positioned or over/underestimated in ways that effect major client satisfaction or costs. Vendor offers value-adds as a practice management partner in cost savings and avoidance initiatives and creative programs through bundled EMR product design. Provides true business transformation opportunities to physician practices and other medical settings utilizing EHR.

Overall Rank	Q14 Criteria rank	EHR Company	PATIENT HEALTH DATA MANAGEMENT & ADMINISTRATIVE PROCESSING	COMMUNICATIONS & CONNECTIVITY	ORDER ENTRY & MANAGEMENT	DECISION SUPPORT & RESULTS REVIEW/ MANAGEMENT	Mean
1	1	DRCHRONO	9.57	9.80	9.85	10.03	9.81
4	2	PRACTICE FUSION	9.16	9.95	9.73	9.55	9.60
6	3	NETSMART	9.23	9.69	9.78	9.47	9.54
2	4	HEALTHFUSION	9.84	9.45	9.05	9.49	9.46
3	5	CARECLOUD	8.86	8.63	9.81	9.88	9.30
15	6	ATHENAHEALTH	8.86	9.03	8.85	7.71	8.61
18	7	SRS SOFT	9.18	8.92	8.65	7.38	8.53
13	8	IPATIENTCARE	9.07	7.71	8.18	8.56	8.38
10	9	KAREO	7.68	9.08	8.26	8.12	8.29
5	10	MEDLIUM	8.59	8.22	7.75	7.68	8.06



15. Viability and managerial stability

Table 19: Vendor's viability, employee turnover, financial stability and/or cultural mismatches do not threaten relationship. Senior management and the board exemplify strong leadership principals to steward appropriate resources that impact EHR buyers. Client is confident of long term industry viability for this vendor based on investments, client adoption, exceptional outcomes and service levels. Field management is notably competent, stable and supportive of clients. EHR vendor demonstrates and provides evidence of competent financial management and leadership.

Overall Rank	Q15 Criteria rank	EHR Company	PATIENT HEALTH DATA MANAGEMENT & ADMINISTRATIVE PROCESSING	COMMUNICATIONS & CONNECTIVITY	ORDER ENTRY & MANAGEMENT	DECISION SUPPORT & RESULTS REVIEW/ MANAGEMENT	Mean
8	1	CERNER	9.67	9.47	9.47	9.71	9.58
2	2	HEALTHFUSION	9.66	9.16	9.69	9.60	9.53
1	3	DRCHRONO	9.40	9.43	9.46	8.89	9.30
14	4	ALLSCRIPTS	9.25	8.45	9.13	8.11	8.74
9	5	ADVANCEDMD	7.96	8.05	9.11	9.05	8.54
12	6	ATHENAHEALTH	8.93	8.30	7.74	9.12	8.52
5	7	MEDLIUM	8.28	8.79	8.04	8.78	8.47
4	8	PRACTICE FUSION	8.72	9.11	7.28	8.43	8.39
6	9	NETSMART	7.66	8.99	9.10	7.69	8.36
14	10	ALLSCRIPTS	8.18	7.90	9.16	7.47	8.18



16. Data security and backup services

Table 20: In order to provide secure and constantly dependable EMR service offerings for physician and hospital/IDN affiliate practices and entities, an EHR vendor has to provide the highest level of security and data back-up services. EHR vendor's service in these two areas is superior to the security and back-up system of past internal systems of the physician practice.

Overall Rank	Q16 Criteria rank	EHR Company	PATIENT HEALTH DATA MANAGEMENT & ADMINISTRATIVE PROCESSING	COMMUNICATIONS & CONNECTIVITY	ORDER ENTRY & MANAGEMENT	DECISION SUPPORT & RESULTS REVIEW/ MANAGEMENT	Mean
3	1	CARECLOUD	9.79	9.85	9.99	9.77	9.85
1	2	DRCHRONO	9.92	9.57	9.88	9.89	9.82
5	3	MEDLIUM	8.92	9.04	9.43	9.60	9.25
2	4	HEALTHFUSION	9.33	9.25	9.93	8.42	9.23
7	5	ECLINICALWORKS	10.00	9.54	8.22	9.10	9.22
13	6	IPATIENTCARE	9.04	9.43	9.13	9.15	9.19
6	7	NETSMART	8.89	9.32	9.40	8.86	9.12
10	8	MOD MEDICINE	9.36	9.21	9.55	8.33	9.11
11	9	ADVANCEDMD	9.15	9.05	8.95	9.22	9.09
4	10	PRACTICE FUSION	9.57	9.08	8.65	9.02	9.08



17. Support and customer care

Table 21: Account management provides an adequate amount of onsite administration and support to clients. There exists a formal EHR account management program that meets client needs. Media and clients reference this vendor as an EMHR services leader and top vendor correctly. Customer services and relationship satisfaction is manifested through significant flagship clients as well as smaller and newest customers similarly. Vendor provides appropriate number of accessible support and customer care personnel.

Overall Rank	Q17 Criteria rank	EHR Company	PATIENT HEALTH DATA MANAGEMENT & ADMINISTRATIVE PROCESSING	COMMUNICATIONS & CONNECTIVITY	ORDER ENTRY & MANAGEMENT	DECISION SUPPORT & RESULTS REVIEW/ MANAGEMENT	Mean
1	1	DRCHRONO	9.64	9.58	9.81	9.72	9.69
4	2	PRACTICE FUSION	9.75	9.82	9.58	9.50	9.66
2	3	HEALTHFUSION	9.40	9.50	9.55	9.59	9.51
10	4	KAREO	9.17	8.73	7.95	9.24	8.77
5	5	MEDLIUM	9.08	8.83	8.14	8.04	8.52
6	6	NETSMART	8.10	9.05	8.58	7.97	8.43
7	7	ECLINICALWORKS	7.82	8.92	8.05	8.19	8.25
8	8	MOD MEDICINE	7.70	8.75	7.36	8.98	8.20
9	9	ADVANCEDMD	8.92	8.92	7.11	7.55	8.13
3	10	CARECLOUD	7.65	7.82	8.22	8.47	8.04



18. Best of breed technology and process improvement developments

Table 22: EHR management and related technology services are considered best of breed. EHR Vendor technology elevates customers via capabilities, equipment, processes, deliverables, professional staff, leadership, quality assurance and innovative initiatives. EHR services are delivered at or above current/former in-house service levels. Technology is current and relevant to exchanging health information among providers, as well as sufficiently offering patient access.

Overall Rank	Q18 Criteria rank	EHR Company	PATIENT HEALTH DATA MANAGEMENT & ADMINISTRATIVE PROCESSING	COMMUNICATIONS & CONNECTIVITY	ORDER ENTRY & MANAGEMENT	DECISION SUPPORT & RESULTS REVIEW/ MANAGEMENT	Mean
1	1	DRCHRONO	9.95	10.02	9.86	9.72	9.89
2	2	HEALTHFUSION	9.89	9.87	9.96	9.64	9.84
8	3	MOD MEDICINE	9.81	9.74	9.77	9.60	9.73
5	4	MEDLIUM	9.36	9.83	9.67	9.88	9.69
10	5	KAREO	9.85	9.86	9.75	9.25	9.68
15	6	ALLSCRIPTS	9.25	9.54	9.09	9.76	9.41
6	7	NETSMART	9.08	9.04	9.19	9.56	9.22
3	8	CARECLOUD	9.26	9.24	9.02	9.28	9.20
7	9	ECLINICALWORKS	8.32	9.17	9.04	9.02	8.89
4	10	PRACTICE FUSION	7.76	8.93	8.96	8.76	8.60



Appendix

Black Book market research surveys & it user polling

We hope that the data and analysis in this report will help you make informed and imaginative EMR/EHR business decisions. If you have further requirements, the Black Book research team may be able to help you. For more information about Black Book's custom survey capabilities, please contact us directly at info@brown-wilson.com

Disclaimer

All Rights Reserved.

No part of this publication may be reproduced, stored in a retrieval system or transmitted in any form by any means (electronic, mechanical, photocopying, recording or otherwise), without the prior permission of the publisher, Black Book Rankings. The facts of this report are believed to be correct at the time of publication but cannot be guaranteed. Please note that the findings, conclusions and recommendations that Black Book Rankings delivers will be based on information gathered in good faith from both primary and secondary sources, whose accuracy we are not always in a position to guarantee. As such, Black Book Rankings can accept no liability whatever for actions taken based on any Information that may subsequently prove to be incorrect.

About Black Book TM

Black Book Rankings, a division of Black Book Market Research LLC, provides healthcare IT users, media, investors, analysts, quality minded vendors, and prospective software system buyers, pharmaceutical manufacturers, and other interested sectors of the clinical technology industry with comprehensive comparison data of the industry's top respected and competitively performing technology vendors. The largest user opinion poll of its kind in healthcare IT, Black BookTM collects over 450,000 viewpoints on information technology and outsourced services vendor performance annually. Black Book was founded in 2000, is internationally recognized for over 15 years of customer satisfaction polling, particularly in technology, services, outsourcing and offshoring industries.

Black BookTM, its owners nor its employees holds any financial interest in the companies contained in this comparison performance report and is not incentivized to recommend any particular vendor.

Follow Black Book on Twitter at www.twitter.com/blackbookpolls For methodology, auditing, resources, comprehensive research and ranking data, see http://blackbookmarketresearch.com.